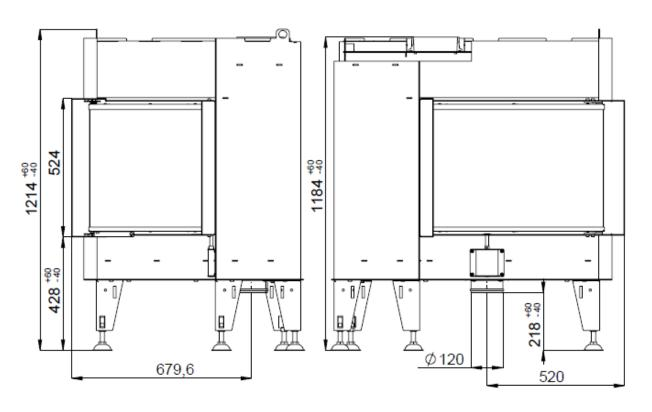
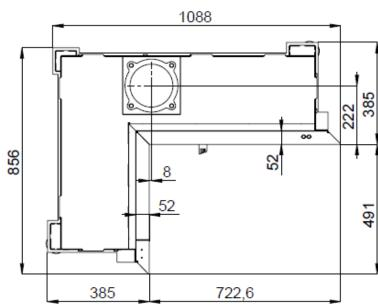
# FIREPLACE INSERT BEF FLAT 8 L IN ACCORDANCE WITH EN 13 229



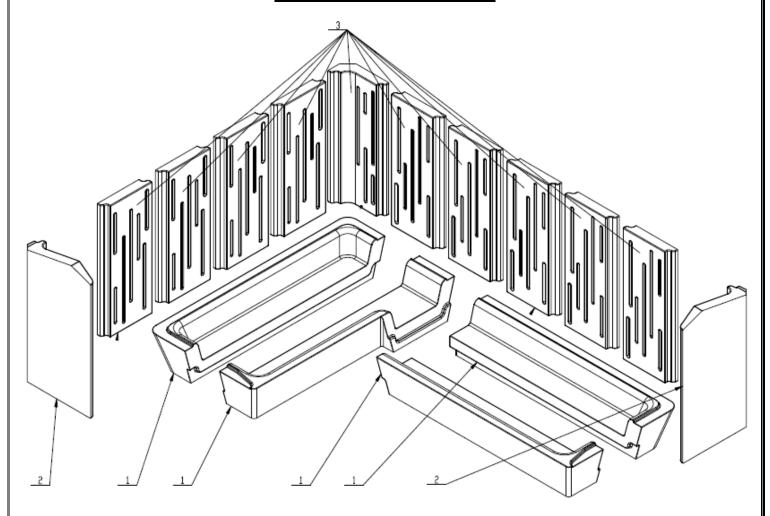


## FIREPLACE INSERT BEF FLAT 8 L IN ACCORDANCE WITH EN 13 229

#### Technical data:

Nominal heat output	kW	8
Efficiency	%	85
Volume flow of combustion products	g/s	6
Flue-gas temperature	°C	212
Min. feed pressure at nominal heat output	Pa	12
Fuel		wood (beech logs)
Fuel consumption per hour	kg/h	2,54
CO emission in burnt gas (in relation to 13	8% O2) %	0,0932
Dust in flue-gas (in relation to 13% O2)	mg/Nm <sup>3</sup>	16
Smoke flue diameter	mm	180
Weight	kg	249

### **Set of carcon firebox:**



### **List of spare parts:**

- 1. Bottom
- 2. Side piece
- 3. Back
- 4. Deflector

For details see Installation and Service Instructions.